## RESEARCH



# Impact of the COVID-19 pandemic on services for patients with chronic kidney disease: findings of a national survey of UK kidney centres

Lucy Mackintosh<sup>1\*†</sup>, Amanda Busby<sup>1†</sup>, Ken Farrington<sup>1,2</sup>, Janine Hawkins<sup>1</sup>, Sarah Afuwape<sup>3,4</sup>, Paul Bristow<sup>5</sup>, Maria Da Silva-Gane<sup>2</sup>, Natalie Hall<sup>1</sup>, Tess Harris<sup>6</sup>, Joanna Hudson<sup>7</sup>, Sam Norton<sup>7</sup>, Paula Ormandy<sup>8</sup>, Christina J. Pearce<sup>7</sup>, Shalini Santhakumaran<sup>9</sup>, Shivani Sharma<sup>1</sup>, Sivakumar Sridharan<sup>1,2</sup>, Retha Steenkamp<sup>9</sup>, Julie Slevin<sup>9</sup>, David Wellsted<sup>1</sup> and Joseph Chilcot<sup>7</sup>

### Abstract

**Background** Services for patients with kidney disease underwent radical adaptations in response to the COVID-19 pandemic. We undertook an online national survey of UK kidney centres to understand the nature, range, and degree of variation in these changes and to explore factors contributing to differing practice.

**Methods** The survey was designed by a multidisciplinary team of kidney professionals, service users and researchers. It enquired about centre services and staffing, including psychosocial provision, and changes to these in response to the COVID-19 pandemic. Links to the survey were sent to all 68 UK kidney centres and remained active from December 2021 to April 2022, and a revised version to nurses in late 2022 for additional data. Quantitative data were analysed descriptively. Content analysis on free-text responses identified common themes.

**Results** Analysable responses were received from 41 out of the 68 UK centres (60%), with partial data from an additional 7 (11%). Adaptations were system-wide and affected all aspects of service provision. Some changes were almost universal such as virtual consultations for outpatient appointments, with significant variation in others. Outpatient activity varied from fully maintained to suspended. Many centres reduced peritoneal dialysis access provision but in some this was increased. Centres considered that changes to transplant surgical services and for patients with advanced CKD approaching end-stage kidney disease had the greatest impact on patients. Few centres implemented adjustments aimed at vulnerable and underrepresented groups, including the frail elderly, people with language and communication needs, and those with mental health needs. Communication issues were attributed to rapid evolution of the pandemic, changing planning guidance and lack of resources. Staffing shortages, involving all staff groups particularly nurses, mainly due to COVID-19 infection and redeployment, were compounded by deficiencies in staffing establishments and high vacancy levels. Centres cited three main lessons influencing future service delivery, the need for service redesign, improvements in communication, and better support for staff.

<sup>†</sup>Lucy Mackintosh and Amanda Busby are joint first authors.

\*Correspondence: Lucy Mackintosh I.mackintosh@herts.ac.uk Full list of author information is available at the end of the article



© The Author(s) 2023. **Open Access** This article is licensed under a Creative Commons Attribution 4.0 International License, which permits use, sharing, adaptation, distribution and reproduction in any medium or format, as long as you give appropriate credit to the original author(s) and the source, provide a link to the Creative Commons licence, and indicate if changes were made. The images or other third party material in this article are included in the article's Creative Commons licence, unless indicated otherwise in a credit line to the material. If material is not included in the article's Creative Commons licence and your intended use is not permitted by statutory regulation or exceeds the permitted use, you will need to obtain permission directly from the copyright holder. To view a copy of this licence, visit http://creativecommons.gr/licenses/by/4.0/. The Creative Commons Public Domain Dedication waiver (http://creativecommons.gr/licenses/by/4.0/.

**Conclusion** Kidney centre responses to the pandemic involved adaptations across the whole service. Though some changes were almost universal, there was wide variation in other areas. Exploring the role of centre characteristics may help planning for potential future severe service disruptions.

Keywords Coronavirus, Chronic kidney disease, Kidney care, Service provision

### Introduction

The COVID-19 pandemic had a seismic global impact [1, 2]. Mortality, especially in vulnerable groups, was high, and broad-sweeping, government mandated preventative measures, including lockdowns, impinged on all aspects of society. Health and social care services found themselves under unprecedented pressure, necessitating the rapid implementation of fundamental changes to service provision with the aim of concentrating resources on acutely ill patients suffering from COVID-19 infection and its complications [3–5].

Services for patients with kidney disease were particularly affected. The care required for these patients is complex and diverse. Kidney replacement therapy (KRT) – by dialysis or transplantation - is required for those with advanced chronic kidney disease (CKD). In most countries with stable healthcare infrastructure, centre-based haemodialysis (HD) is the dominant form of dialysis, requiring patients to travel, usually three times weekly to HD units for treatment. Home treatments by peritoneal dialysis (PD) and home haemodialysis (HHD) are usually carried out by the patients themselves with or without help from relatives or carers. Assisted PD, which usually involves visits by external agencies to initiate treatment sessions, is available for less able patients in many areas. Kidney transplant surgery takes place in specialised centres. Long-term follow-up is required for transplant recipients who require life-long immunosuppression to prevent rejection. Those with less advanced kidney disease require management to treat underlying disease processes, reduce disease progression and prepare for KRT. Some of these have systemic diseases affecting the kidney and also require immunosuppressive treatment. Finally, acute, potentially recoverable, kidney impairment (AKI) was a particular problem during the initial wave of the pandemic. All these aspects of kidney care were impacted to a significant but variable degree by the pandemic [6].

Within weeks of the onset of the pandemic, guidelines were published in relation to services for patients with kidney disease. In the UK, the National Institute for Health and Care Excellence (NICE) produced guidelines on the management of services in relation to AKI [7], CKD [8], dialysis [9] and transplantation [10]. These guidelines aimed to help optimise patient safety, protect staff from infection, and enable services to make best use of NHS resources. Similar guidance was available in other parts of the world.

Since then, there have been a number of reports of responses of kidney services to the pandemic. Management of COVID-19 related AKI during the first wave of the pandemic was hampered by shortages of staff, equipment, and consumables. This necessitated flexible approaches to the use of staff and to KRT delivery including changes to intermittent and continuous therapy protocols and the use of acute PD [11–13].

A systematic review [14] found global reductions in access to kidney transplantation, dialysis and in-person nephrology care, and an increased use of telemedicine. Other publications have reported on similar adaptations to the whole kidney service provision in different countries though with variations [15–19]. For transplant services Papalois et al., based on webinar discussions, described broadly similar global findings, to the aforementioned review [20]. There were comparable findings in transplant services in different national settings [16, 21-24] with some again emphasising heterogeneity in response across settings [16, 21, 24]. Aylward et al. [25], based on a web-based survey, found marked global differences in the response of centre-based HD services with differences in COVID-19 infection rates (lower rates reported in North East Asia), availability of PPE (Africa being under resourced) and service redesign (95% of centres in East & Central Europe and South Asia had dedicated HD shifts to isolate COVID-19 infected patients). Other national and single centre studies have described a similar range of adaptations in centre-based HD services [26–29]. Global surveys of PD provision have reported marked within-region and across-region variability in facility burden, clinical practice, and adaptation to the pandemic [30]. National surveys, which focussed on the impact for PD, have echoed these findings [31]. Reports of adaptations in HHD services are dominated by use of telemedicine [32]. The implications of the pandemic as a driver for expanding future use of home therapies have been highlighted [33]. Reductions in face-to-face consultations in favour of telemedicine contacts and reduced frequency of monitoring of patients with progressive CKD have also been reported [34].

The nature and range of responses of kidney centres to the problems posed by the pandemic has varied in relation to factors including location, population served, and by treatment modality. We have undertaken a national survey of UK kidney centres to understand the nature, range, and degree of variation in these responses, with particular emphasis on patients with CKD whatever their treatment modality rather than those with AKI. We also wished to explore possible reasons for variation.

### Methods

### Rationale of the survey

An online survey was devised to provide data for two National Institute for Health and Care Research (NIHR) portfolio studies:

- 1. Centre characteristics, practice patterns and the experience of kidney patients during the COVID-19 pandemic – funded by British Renal Society (now part of the UK Kidney Association) and Kidney Care UK.
- 2. A national study of practice patterns in renal services in the identification and management of depression in people with chronic kidney disease – funded by Kidney Research UK and the Stoneygate Trust.

The survey aimed to define the characteristics of UK kidney treatment centres, the services they provide, including psychological and social work provision, and the service responses during the COVID-19 pandemic. Combining the surveys aimed to reduce the research burden on the NHS staff during the Omicron COVID-19 wave (from November 2021) since there was a degree of overlap in data requirements between the studies. This report addresses the general survey findings with respect to impact of COVID-19 on services. Findings related to psychological and social work provision, will be reported elsewhere.

### Design

The survey was designed by a multi-disciplinary group with extensive experience of kidney care. It involved people living with advanced kidney disease, nurses, nephrologists, psychologists, social workers, counsellors, representatives of kidney patient charities, and academics with a background of research in this area. The survey comprised three sections: (1) Characteristics of the kidney centre including services and staffing, to be completed by the Clinical Director or Lead Nurse (n=61 questions), (2) psychological support, to be completed by in-house psychological support staff (30 questions), and (3) social work support, to be completed by in-house social work staff 23 questions). The responses to the COVID-19 pandemic were enquired about in each of these areas. Sections 2 and 3 focused on the identification and management of depression and depressive symptoms. The questions were formulated as a combination of multiple choice, free text, yes/no, and rank ordering. The draft survey was piloted in two kidney units and final amendments made based on this feedback. It was estimated to take approximately 30 min to complete. The online survey was hosted via the University of Hertfordshire's RED-Cap site, a secure web application. A copy of the survey can be found in Additional file 1.

### Data collection

A link to the survey was circulated to all 68 UK kidney centres in December 2021, via email. The survey remained open until 30th April 2022. Reminder emails were sent to centres monthly. The initial response from lead nurses was poorer than expected, so an abbreviated questionnaire was recirculated to lead nurses in December 2022, available until January 2023, to gather additional information. Participant information and consent were included within the survey link provided. On completion of section one (the general module) the initial respondent was required to insert the email addresses of the leads for social work and psychological provision in the centre (if applicable). The named staff members were then automatically sent a link within REDCap to complete the accompanying relevant sections of the survey. Where no additional staff names were provided, the Clinical Director was asked about any formal or informal policies they may use for the identification of psychological and social issues. Following this the survey was classed as complete.

### Data analysis

Upon survey closure, data were downloaded into a csv file and prepared for analysis. For items answered by both Clinical Directors and nurses, or other duplications, data were compared and combined where appropriate. In the case of discrepancies, the value was included according to who was deemed to have provided the most informed answer. The data was summarised using frequencies and proportions, cross tabulating questions where appropriate. All analyses were performed in Stata/IC 15.1. Some questions within the survey required a free-text response. The qualitative data were initially assessed, and content analysis performed to identify any common themes arising. Answers with similar semantic meanings were clustered together in the analysis and an appropriate code assigned to demonstrate the meaning [35]. A quality check of the codes was completed to address trustworthiness. The summative content analysis aims to provide a summary of subject matter entered to the survey.

### Results

There were 42 responses to the general module, 41 (60% of all UK centres) of which were analysable. The later abbreviated nursing questionnaire provided an additional seven novel responses, making a total response from 48 (71%) individual centres. The psychology module received 20 responses (all analysable) and the social work module 16 (13 analysable). Percentages displayed in subsequent descriptions relate to the number of responders to the particular question in relation to the number of analysable responses to the relevant section (i.e., up to 41 or 48).

Practically all responding centres provided outpatient care for patients with advanced CKD, in-centre HD, home therapies (includes both HHD and PD), transplant follow-up and conservative management (non-KRT symptom control). Most provided satellite HD, assisted PD, and transition services. Transplant surgery was provided by 17 centres (35%).

## Service adaptations during COVID-19 *Inpatient service*

Most centres (90%) had introduced 'cohorting' by COVID-19 status (treating patients with COVID-19 separately). 50% had instituted isolation wards. Expansion of dialysis facilities to ICU (76%) and plumbingin additional ward beds for HD (12%) was described. These changes were introduced mainly in wave 1 of the pandemic (March 2020 to August 2020).

### Centre and satellite-based HD (Fig. 1)

Most introduced 'cohorting' or isolation areas at the centre or in satellite units. Changes to patient transport, with more focus on individual requirements, were almost universal as were changes to arrival procedures e.g., temperature check, handwashing, restriction of accompanying individuals, and provision of masks for patients. One third of units reduced dialysis frequency for some patients. One sixth reduced dialysis duration for some, and two units reduced it for all. Access salvage procedures (26%) and adequacy testing (19%) were also reduced. Changes largely were implemented in wave 1. Later a number of units introduced PCR screening.

### Outpatient services (Fig. 2)

Changes to outpatient services were almost universal. Activity was reduced in most (78%) and completely suspended in a few (7%) of these. However, around 20% of centres managed to retain a full outpatient programme. Where activity was continued, much took place by telephone or video link. Support services were reconfigured. These included nurse-led clinics, pharmacy services, phlebotomy, and transport. Similar proportions increased and decreased such provision. In advanced kidney care (AKCC) clinics, a large proportion of centres reduced access surgery. A small proportion suspended it altogether. Transfer of access procedures to (NHSfunded) private sector was also described. In contrast, though PD access was reduced in about one third of centres, in another 17% it was increased. Over 40% of centres reported reduced access to specialist AKCC nurses. Reductions in education sessions for AKCC patients was

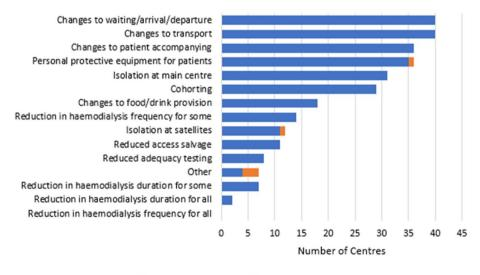




Fig. 1 Adaptations to centre- and satellite-based haemodialysis provision, by wave of first implementation

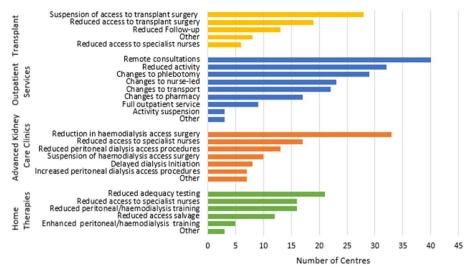


Fig. 2 Adaptations in outpatient services, advanced kidney care clinics, home therapies and transplantation services

also reported. Services for outpatients on immune suppressive agents were also disrupted with 39% of units reporting reducing access to immunosuppressive agents and 15% reduced access to specialist nurses. Most changes took place in wave 1.

### Home therapies (Fig. 2)

Thirty-nine percent of centres reported reducing training for home therapies. In contrast, a small proportion (12%) managed to increase it. One centre switched PD training completely to the home setting and another increased both PD and HHD activity. Reduced access to specialist nursing was common. Adequacy testing and access salvage procedures were frequently reduced. Others reported increasing use of remote monitoring and speeding up transfers from centre to home.

### Transplantation (Fig. 2)

Most centres reduced or suspended transplant surgery. Transplant follow-up was reduced, along with access to specialist nurses. Virtual follow-up and remote phlebotomy were also common. Some non-transplanting centres reported changing transplant provider to maintain some throughput.

### **Psychosocial services**

Moderate to significant disruption to psychosocial services was reported, predominantly due to staff absences with COVID-19 infection and redeployment (each 30% of responding centres). 78% of lead psychologists reported a significantly increased caseload, with several noting reduced access to IAPT services (Improving Access to Psychological Therapies). Lead social workers

also reported increased caseload numbers and complexity along with significant reductions in referrals to external agencies. Much psychosocial provision was carried out virtually, and on an individual rather than group basis. Other findings from the Psychosocial components of the survey will be reported elsewhere.

### Centre-assessed impact on services

Centres were asked to estimate the impact of COVID-19 on services according to treatment modality (Fig. 3). Overall impact was overwhelmingly negative. Services for those with advanced CKD, especially those needing to prepare for KRT, those on immunosuppression, and those awaiting transplant surgery were rated as having been most impacted. Those receiving conservative management were thought to have been least affected, though comments suggested those needing end-of-life care were greatly disadvantaged. There were many comments detailing the problems of particular groups. In contrast a handful of centres found positive impacts in relation to each of these services. Centres were asked to outline the main factors constraining service delivery (Table 1). The major issues identified were lack of nurses and lack of beds - including isolation and critical care facilitiesbut by no means confined to these. Timeliness of information, decision-making and communication were also prominent, as was lack of equipment, especially PPE.

### **Clinical roles**

Survey returns concerning medical roles were over 80%. In contrast only 25% provided information on nursing teams. The proportion of centres with medical post vacancies was high, 44% declared more than

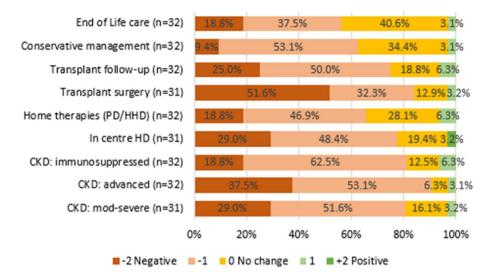


Fig. 3 Impact of COVID-19 on services in relation to treatment modality

Table 1	Impact of issues	constraining ser	vice delivery	during COVID-19

	1 (Minimal)	2	3	4	5 (Significant)	Don't Know	N/A	Missing
Staff availability								
Doctors	4 (12.9%)	3 (9.7%)	5 (16.1%)	10 (32.3%)	9 (29.0%)	0	0	17
Nurses	-	-	3 (9.7%)	8 (25.8%)	20 (64.5%)	0	0	17
Other MDT	2 (6.5%)	2 (6.5%)	7 (22.6%)	14 (45.2%)	6 (19.4%)	0	0	17
Admin	3 (10.3%)	4 (13.8%)	9 (31.0%)	7 (24.1%)	6 (20.7%)	1	0	18
Tech	5 (18.5%)	6 (22.2%)	8 (29.6%)	5 (18.5%)	3 (11.1%)	2	0	19
Equipment availability								
PPE	11 (35.5%)	5 (16.1%)	4 (12.9%)	5 (16.1%)	6 (19.4%)	0	0	17
Dialysis machines	20 (64.5%)	3 (9.7%)	3 (9.7%)	4 (12.9%)	1 (3.2%)	0	0	17
HDF fluid	13 (41.9%)	6 (19.4%)	1 (3.2%)	6 (19.4%)	5 (16.1%)	0	0	17
Ventilators	14 (60.9%)	4 (17.4%)	2 (8.7%)	2 (8.7%)	1 (4.3%)	3	4	18
Other	2 (66.7%)	-	-	-	1 (33.3%)	0	3	7
Bed availability								
Isolation	2 (6.5%)	1 (3.2%)	3 (9.7%)	8 (25.8%)	17 (54.8%)	0	0	17
Critical care	1 (3.4%)	4 (13.8%)	3 (10.3%)	8 (27.6%)	13 (44.8%)	0	1	18
Other	1 (33.3%)	-	-	-	2 (66.7%)	0	3	7
Decision making								
Info Timeliness	1 (3.3%)	6 (20.0%)	14 (46.7%)	2 (6.7%)	7 (23.3%)	1	0	17
Communication	1 (3.3%)	6 (20.0%)	13 (43.3%)	4 (13.3%)	6 (20.0%)	1	0	17
Day to day command	2 (6.5%)	12 (38.7%)	11 (35.5%)	2 (6.5%)	4 (12.9%)	0	0	17
COVID-19 command	1 (3.2%)	12 (38.7%)	10 (32.3%)	3 (9.7%)	5 (16.1%)	0	0	17
Other	-	1 (50.0%)	-	-	1 (50.0%)	0	3	7

one vacancy at Specialist Registrar level and 29% at consultant level. Significant changes to medical roles during the pandemic were reported by the majority – mainly rota changes, with new involvement in acute medical intakes and in supporting critical care units. This took place first mainly in wave 2 (September 2020

to June 2021). Nursing vacancies were also high – 50% reporting more than 10. Multiple role changes were reported—specialist nurse deployed to support acute dialysis in critical care, and ward nurses upskilled to support dialysis. New dialysis staff were deployed much earlier than pre-pandemic. Most changes took place

first in wave 1. Later nurses played major roles in vaccination roll-out.

Staff absences due to COVID-19 were also high. Around 50% reported that 70–100% of medical staff had been absent for this reason at some point during waves 1 and 2. Returns were less for other staff, but absence rates seemed even higher. Over 80% of centres reported that over 75% of nurses and HCAs underwent absences. Shielding—individuals at higher risk working from home to minimise exposure to infection—caused less disruption. Only 4% of units reported long-term shielding of medical staff. The proportion for nurses and HCAs was a little higher.

There were major differences between centres with respect to the pre-pandemic availability of other professional roles (Table 2). Almost all had access to a dietician and pharmacist embedded in the kidney unit. Fewer had such access to a social worker (48%), psychologist (46%), counsellor (28%) and physiotherapist (25%). Some reported no access to these professionals (27%, 32%, 55% and 14% respectively). Vacancies were also high – over 40% for dietitians, psychologists, and social workers. Absences were mainly due to contracting COVID-19 infection, but redeployment, and shielding, added to service disruptions.

### Communication of service changes

Most centres (97%) informed patients how to contact them in case of COVID-19 related concerns or treatment queries. In almost all cases this was not implemented till wave 2.

### Timing and means of communication (Table 3)

There was variation between modality groups in relation to communication of service changes. Those on KRT were most often (around 50%) informed before implementation, whereas those attending outpatient nephrology clinics and those receiving conservative management or end of life care, were rarely informed prospectively (<20%). Delayed communication was attributed to rapid changes in both the evolution of the pandemic and planning guidance. Lack of resources and lack of precise patient data also featured. For most patients (80–100%), especially those considered at high risk - those on dialysis, those with advanced kidney disease, transplanted patients and those on immunosuppression-advice about both shielding and vaccination was delivered individually, mainly by letter. For other groups it was commented that advice was not different to that available to the general population. Suggestions to improve communication included clearer and more timely guidance from government bodies, availability of central sources of patient information and improved IT links to access it, better coordination between primary and secondary care to simplify communication and avoid duplication, better use of social media, and improved patient engagement in planning.

### Specific provision for vulnerable/underrepresented groups

Few centres offered any specific provision and adjustments for vulnerable and underrepresented groups, including the frail elderly (26%), people with language and communication needs (difficulty with spoken or written English) (24%), young adults (<30 years) (21%), minority ethnic groups (language and cultural issues) (19%), those living alone (16%), and those with mental health difficulties (11%). A little more support was offered for bereaved or worried carers (28%). Such help as was available was focused on provision of more regular

 Table 2
 Availability of multi-disciplinary team prior to COVID-19 pandemic

Pre-COVID-19 access	Kidney service	General hospital	No access	Missing
Physiotherapist	11 (25.0%)	28 (75.7%)	5 (13.5%)	4
Dietician	44 (100.0%)	-	-	4
Pharmacist	41 (93.2%)	2 (4.5%)	1 (2.3%)	4
Psychologist	20 (45.5%)	10 (22.7%)	14 (31.8%)	4
Psychiatrist	3 (6.8%)	30 (68.2%)	11 (25.0%)	4
Counsellor	10 (22.7%)	10 (22.7%)	24 (54.5%)	4
Social worker	21 (47.7%)	11 (25.0%)	12 (27.3%)	4
Elderly care physician	2 (4.5%)	36 (81.8%)	6 (13.6%)	4
Young adult worker	14 (31.8%)	3 (6.8%)	27 (61.4%)	4
Advocacy officer	5 (11.4%)	9 (20.5%)	30 (68.2%)	4
Palliative care specialist	9 (20.5%)	34 (77.3%)	1 (2.3%)	4
Other	4 (9.1%)	2 (4.5%)	2 (4.5%)	-

Informing changes	Informed before changes	Informed after changes	Varied patient to patient	Not informed	Missing
Inpatient nephrology	6 (16.2%)	16 (43.2%)	9 (24.3%)	6 (16.2%)	10
Transition	7 (25.9%)	8 (29.6%)	9 (33.3%)	3 (11.1%)	7
Mild/moderate CKD	9 (27.3%)	13 (39.4%)	9 (27.3%)	2 (6.1%)	5
Advanced/low clearance (3b-5)	9 (23.1%)	19 (48.7%)	10 (25.6%)	1 (2.6%)	8
Immunosuppressed	10 (25.6%)	15 (38.5%)	13 (33.3%)	1 (2.6%)	8
In-Centre HD	22 (56.4%)	14 (35.9%)	2 (5.1%)	1 (2.6%)	8
In-Satellite HD	20 (57.1%)	13 (37.1%)	1 (2.9%)	1 (2.9%)	7
HDD/PD	18 (46.2%)	17 (43.6%)	3 (7.7%)	1 (2.6%)	8
Assisted PD	19 (52.8%)	14 (38.9%)	1 (2.8%)	2 (5.6%)	7
Transplant surgery	7 (50%)	7 (50%)	0 (0%)	0 (0%)	3
Transplant Follow-up	16 (41%)	16 (41%)	7 (17.9%)	0 (0%)	7
Living donation	12 (35.3%)	14 (41.2%)	7 (20.6%)	1 (2.9%)	8
Conservative Management	6 (15.8%)	13 (34.2%)	15 (39.5%)	4 (10.5%)	9
End of Life care	5 (14.3%)	10 (28.6%)	16 (45.7%)	4 (11.4%)	7

 Table 3
 Communicating COVID-19 related service change information by treatment type

contact by means more appropriate to the individual's situation.

## Patient involvement in planning of COVID-19 related service changes

Only a minority of centres involved patients in planning; 28% in both waves, 5% in either wave 1 or 2. Involvement was normally through the presence of a patient representative at meetings of decision-making groups, though in a few instances there were attempts to engage with whole groups of patients. The main reason cited for lack of involvement was the rapidity of change. In fact, the comment was made that there was little opportunity even to consult with staff, and that a 'command and control' approach had been necessary.

### Lessons to take forward

Centres were asked to provide three main lessons from the pandemic that would influence their future service delivery. Content analysis of comments generated three themes (Fig. 4). The first, service redesign encompassed the need to modernise kidney units with good infection control at the core "Infrastructure that is modernised and suitable for infectious diseases"; to improve staffing ratios "Investment in robust workforce, especially in nursing and KRT workforce"; and the flexible use of staff "Importance of working within a connected environment, within Trust, regionally and nationally"; to improve bed availability "provision of inpatient bedside dialysis"; to promote home therapies "Promotion of home-based therapies"; and to use telemedicine appropriately "Many patients like and can be managed virtually". The second theme, better communication emphasised the need to improve the speed of response, "*Timeliness of communication even when uncertainty*". The third theme was *better support for staff* with particular emphasis on the need for measures to maintain staff wellbeing, "*Need workforce resilience at all levels, and to look after our staff better*".

### Discussion

The objective of this national survey of UK kidney centres was to understand the nature, range and degree of variation in kidney care during the COVID-19 pandemic. Responses were obtained from up to 71% of centres. However the data provided about different staff groups varied considerably, being over 80% for medical staff and only 25% for nursing staff. The method used to circulate the questionnaire may have contributed to this, together with the need for multiple responders, and questionnaire length, embodying information requirements for two studies. This was expedient and aimed at reducing responder burden during the pandemic.

We found major changes in kidney services in response to the pandemic. Adaptations were system-wide, affecting all aspects of service provision. Changes were, out of necessity, implemented rapidly usually within the first wave. There was also significant variation in the patterns of adaptation described for different treatment modality groups and between centres.

Service changes occurred for all modality groups though their impact varied. Services for patients with advanced kidney disease and transplant surgical services were judged, in centre responses, to have been the most severely impacted. Patients with advanced kidney disease face critical decisions about KRT modality in preparation for dialysis and/or transplantation or conservative

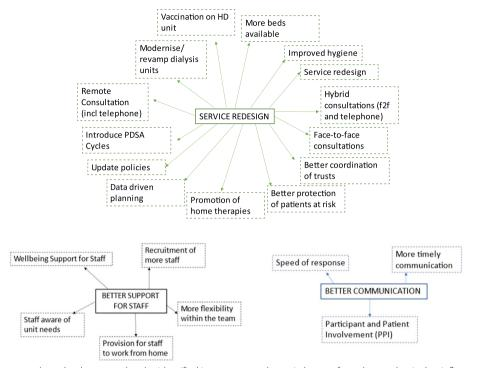


Fig. 4 A thematic map to show the themes and codes identified in response to the main lessons from the pandemic that influenced service delivery

care. Much of this activity was disrupted, with reduction or suspension of vascular access and transplant surgery, and reduced access to specialist nurses. Indeed UK Renal Registry data demonstrate significant reductions between 2019 and 2020 in the proportions of patients starting HD with definitive access and the proportion starting KRT with a transplant [36]. Reduction in faceto-face outpatient activity may also have disproportionately affected these patients given the uncertainties facing them. Less has been written about this group in relation to the pandemic though adaptations to outpatient consultations, access surgery, a relative switch from HD to PD in incident patients have been described [34, 37, 38] as have changes to transplant surgical services [20-24, 39]. Patients undergoing transplant follow-up also faced reduced outpatient opportunities, a switch to virtual consultations and less access to specialist nurses. Changes to in-centre and satellite HD services were considerable, as reported elsewhere [25-29] but the impact on patient experience may have been moderated by some improvements, for instance, by individualisation of transport practices. Home therapies were less impacted.

In comparing centre responses, some adaptations were almost universal, such as those involving outpatient consultations and waiting/arrival/departing procedures for patients receiving HD. However there was wide variation across centres in the frequency of other adaptations.

Changes ranged from very frequent, such as PPE use for patients, 'cohorting' for patients receiving HD and reduced outpatient activity, to occasional, such as complete suspension of outpatient activity (reported by three centres), reduction in HD duration for all patients (two centres), and delayed dialysis initiation (eight centres). Some changes "bucked the trend", particularly in relation to PD provision. Many centres reduced PD access provision (13 centres) but in seven this was increased. Many centres reduced PD training, but five increased it. Reconfigurations of support services such as nurse-led clinics, pharmacy and phlebotomy services, involved similar proportions increasing and decreasing provision. In addition, only a small proportion of centres reported making special provision for vulnerable and disadvantaged patients and for worried and bereaved family and carers. This is an important consideration since health inequality is widely documented in kidney care. The impact of the pandemic was experienced differently in relation to social determinants of health [40]. Future planning needs to consider how to advance effective adjustments to safeguard the well-being of those carrying the greatest burden of health inequity.

Drivers of centre variation could include local differences in pandemic severity, local infrastructure and governance, pre-COVID-19 staffing levels, decision-making and communication arrangements, and practice patterns. From the survey we know little about most of these. We do know that there were major staffing difficulties with nursing being particularly hard hit [41], that there was great variation in multidisciplinary team establishment across centres, and that across all staff groups vacancies levels were high. From the staffing perspective at least, the service was ill-prepared for the pandemic. Examining these variations through the lens of centre characteristics could provide other valuable insights. Centre level factors have been shown to be dominant determinants of many outcomes including patients experience [42].

Poor communication of service changes was attributed to the rapid progression of the pandemic, changing planning guidance to centres, and lack of resources. There was little involvement of patients in decision making. Centres viewed the need for service redesign, modernising kidney units to facilitate with good infection control, improving staffing and bed availability, promoting home therapies and optimising use of telemedicine, together with the need for better communication and better support for staff well-being as major lessons for the future.

The study has a number of limitations. It was carried out some time after the onset of the pandemic. This may have influenced recall reliability though may also widened perspectives since a focus of questionnaire was reflection on causes, consequences and learning points. The response rate overall was reasonable in the context of the ongoing pandemic. Responses relating to non-medical staff groups were much lower but overall we think it is likely that these survey findings provide a fair reflection of the response of UK kidney service to the pandemic.

### Conclusion

The response of kidney centres to the pandemic involved adaptations across the whole service. Transplant surgery and services for patients with advanced CKD approaching end-stage kidney disease were particularly impacted. Though there were significant similarities in response there was also wide variation in many responses both at centre level and between modalities. Staffing shortages mainly due to COVID-19 infection and redeployment were compounded by deficiencies in staffing establishments and high vacancy levels. These factors may account for some of the variation between centre responses, but many other issues may be involved. These include type/ size of centres, staffing/rota patterns as well as centre culture. Further work is required to carry this learning forward and ensure our patients continue to have access the treatments they need during future severe disruptions including pandemics, natural disasters, and wars. This work should include development of national action plans to facilitate rapid and effective responses to such events.

### **Supplementary Information**

The online version contains supplementary material available at https://doi. org/10.1186/s12882-023-03344-6.

Additional file 1. Copy of survey.

### Acknowledgements

We wish to acknowledge the support of Kidney Care UK, the UK Kidney Association and the Polycystic Kidney Disease (PKD) Charity. We would also like to thank the following individuals for their help with specific aspects of the study, Mandy Rathjen; Balvinder Vraitch; Amanda Bevin; Alexander J Hamilton; Julia Jones; Susan Muirhead; Vicky Lush; Christina Silver. Finally, we wish to thank all the responding kidney team members for their valuable insights.

### Authors' contributions

All authors have read and approved the Manuscript. Lucy Mackintosh: Participated in design and coordination, analysed the data, helped to draft manuscript and approved the final manuscript. Amanda Busby: Participated in design and coordination, analysed the data, helped to draft manuscript and approved the final manuscript. Ken Farrington: Principal Project Leader, conceived study, participated in design and coordination, analysed the data, helped to draft manuscript read and approved the final manuscript. Janine Hawkins: Conceived study, read and approved the final manuscript. Sarah Afuwape: Participated in design and coordination, helped to draft manuscript and approved the final manuscript. Paul Bristow: Participated in design and coordination, read and approved the final manuscript. Maria Da Silva-Gane: Participated in design and coordination, read and approved the final manuscript. Natalie Hall: Participated in design and coordination, helped to draft manuscript and approved the final manuscript. Tess Harris: Participated in design and coordination, helped to draft manuscript and approved the final manuscript. Joanna Hudson: Participated in design and coordination, helped to draft manuscript and approved the final manuscript. Sam Norton: Participated in design and coordination, helped to draft manuscript and approved the final manuscript. Paula Ormandy: Participated in design and coordination, helped to draft manuscript and approved the final manuscript. Christina J Pearce: Participated in design and coordination, helped to draft manuscript and approved the final manuscript. Shalini Santhakumaran: Participated in design and coordination, read and approved the final manuscript. Shivani Sharma: Helped to draft manuscript and approved the final manuscript. Sivakumar Sridharan: Participated in design and coordination, read and approved the final manuscript. Retha Steenkamp: Participated in design and coordination, read and approved the final manuscript. Julie Slevin: Helped to draft manuscript and approved the final manuscript. David Wellsted: Conceived study, participated in design and coordination, read and approved the final manuscript. Joseph Chilcot: Conceived study, participated in design and coordination, helped to draft manuscript, read and approved the final manuscript.

### Funding

This survey was funded from two project grants: "Centre characteristics, practice patterns and the experience of kidney patients during the COVID-19 pandemic"—funded by British Renal Society/Kidney Care UK (grant number 20–002 BRS/KCUK) and "A national study of practice patterns in renal services in the identification and management of depression in people with chronic kidney disease" – funded by Kidney Research UK and the Stoneygate Trust (grant number KS\_RP\_006\_20190919).

### Availability of data and materials

The datasets used and/or analysed during the current study are available from the corresponding author on reasonable request.

### Declarations

### Ethics approval and consent to participate

All experimental protocols were approved by the ethics committee of the University of Hertfordshire (Ethics approval protocol number: LMS/SF/UH/04663) for the survey "Mapping the provision of kidney care and associated psychological support before and during COVID-19". All methods were carried out in accordance with relevant guidelines and in accordance with the University

of Hertfordshire's Ethics Committee. Informed consent was obtained from all participants by continuing to complete the survey.

### **Consent to publication**

Not applicable.

### **Competing interests**

The authors declare no competing interests.

### Author details

<sup>1</sup>School of Life and Medical Sciences, University of Hertfordshire, College Lane Campus, Hatfield AL10 9AB, UK. <sup>2</sup>Renal Unit, Lister Hospital, Stevenage SG1 4AB, UK. <sup>3</sup>Nephrology, Urology and Renal Transplant, Royal Free London NHS Foundation Trust, Royal Free Hospital, Pond Street, London NW3 2QG, UK. <sup>4</sup>Department of Renal Medicine, UCL Medical School, Rowland Hill Street, London NW3 2PF, UK. <sup>5</sup>Kidney Care UK, Alton GU34 1EF, UK. <sup>6</sup>The Polycystic Kidney Disease Charity, 91 Royal College St, London NW1 0SE, UK. <sup>7</sup>Health Psychology Section, Department of Psychology, Institute of Psychiatry, Psychology & Neuroscience, King's College London, 5th Floor Bermondsey Wing, Guy's Campus, London Bridge, London SE1 9RT, UK. <sup>8</sup>School of Health and Society, University of Salford, Salford M6 6PU, UK. <sup>9</sup>The UK Kidney Association, Brandon House, Building 20a1, Southmead Road, Bristol BS34 7RR, UK.

### Received: 20 June 2023 Accepted: 21 September 2023 Published online: 04 December 2023

### References

- Lancet T. The COVID-19 pandemic in 2023: far from over. Lancet (London, England). 2023;401(10371):79.
- Naseer S, Khalid S, Parveen S, Abbass K, Song H, Achim MV. COVID-19 outbreak: impact on global economy. Front Public Health. 2022;10:1009393.
- Khalil-Khan A, Khan MA. The impact of COVID-19 on primary care: a scoping review. Cureus. 2023;15(1):e33241.
- Martínez-Payá M, Carrillo I, Guilabert M. Lessons learned from the COVID-19 pandemic in nursing homes: a systematic review. Int J Environ Res Public Health. 2022;19(24):16919.
- Mak IL, Wan EYF, Wong TKT, Lee WWJ, Chan EWY, Choi EPH, et al. The spill-over impact of the novel coronavirus-19 pandemic on medical care and disease outcomes in non-communicable diseases: a narrative review. Public Health Rev. 2022;43:1604121.
- Geetha D, Kronbichler A, Rutter M, Bajpai D, Menez S, Weissenbacher A, et al. Impact of the COVID-19 pandemic on the kidney community: lessons learned and future directions. Nat Rev Nephrol. 2022;18(11):724–37.
- Selby NM, Forni LG, Laing CM, Horne KL, Evans RD, Lucas BJ, et al. Covid-19 and acute kidney injury in hospital: summary of NICE guidelines. BMJ. 2020;369:m1963.
- National Institute for Health and Care Excellence: Guidelines. COVID-19 rapid guideline: chronic kidney disease. London: National Institute for Health and Care Excellence (NICE) Copyright © NICE 2020; 2020.
- National Institute for Health and Care Excellence: Clinical Guidelines. COVID-19 rapid guideline: dialysis service delivery. London: National Institute for Health and Care Excellence (NICE) Copyright © NICE 2020; 2020.
- National Institute for Health and Care Excellence: Guidelines. Guidelines. COVID 19 rapid guideline: renal transplantation. London: National Institute for Health and Care Excellence (NICE) Copyright © NICE 2020; 2020.
- 11. Palevsky PM. COVID-19 and AKI: where do we stand? J Am Soc Nephrol. 2021;32(5):1029–32.
- Shaikh S, MatzumuraUmemoto G, Vijayan A. Management of acute kidney injury in coronavirus disease 2019. Adv Chronic Kidney Dis. 2020;27(5):377–82.
- Nadim MK, Forni LG, Mehta RL, Connor MJ Jr, Liu KD, Ostermann M, et al. COVID-19-associated acute kidney injury: consensus report of the 25th Acute Disease Quality Initiative (ADQI) workgroup. Nat Rev Nephrol. 2020;16(12):747–64.
- Deng D, Liang A, Chui JN, Wong G, Cooper TE. The COVID-19 pandemic and access to health care in people with chronic kidney disease: a systematic review and meta-analysis. Nephrology (Carlton). 2022;27(5):410–20.

- Soler MJ, Macia Heras M, Ortiz A, Del Pino YPMD, Salgueira LM. Impact of the COVID-19 pandemic on Spanish Nephrology Services. Nefrologia (Engl Ed). 2020;40(6):579–84.
- Meshram HS, Kute VB, Swarnalatha G, Hegde U, Sharma A, Sahay M, et al. Effect of coronavirus disease 2019 on transplantation and nephrology in India: a nationwide report from India. Transplant Proc. 2022;54(6):1429–33.
- Hussein NR, Saleem ZS, Ibrahim N, Musa DH, Naqid IA. The impact of COVID-19 pandemic on the care of patients with kidney diseases in Duhok City, Kurdistan Region of Iraq. Diabetes Metab Syndr. 2020;14(6):1551–3.
- Asim M, Alkadi M, Hamad A, Othman M, Abuhelaiqa E, Fituri O, et al. Restructuring nephrology services to combat COVID-19 pandemic: report from a Middle Eastern country. World J Nephrol. 2020;9(2):9–17.
- Truong T, Dittmar M, Ghaffari A, Lin E. Policy and pandemic: the changing practice of nephrology during the coronavirus disease-2019 outbreak. Adv Chronic Kidney Dis. 2020;27(5):390–6.
- Papalois V, Kotton CN, Budde K, Torre-Cisneros J, Croce D, Halleck F, et al. Impact of COVID-19 on global kidney transplantation service delivery: interim report. Transpl Int. 2022;35:10302.
- Boyarsky BJ, Ruck JM, Chiang TP, Werbel WA, Strauss AT, Getsin SN, et al. Evolving impact of COVID-19 on transplant center practices and policies in the United States. Clin Transplant. 2020;34(12):e14086.
- 22. Kee T, Gan VHL, Chung JS, Tee PS, Lu YM, Chan LP, et al. Managing a renal transplant programme during the COVID-19 pandemic: practical experience from a Singapore Transplant Centre. Ann Acad Med Singap. 2020;49(9):652–60.
- 23. Passoni R, Gadonski B, Carvalho A, Freitas TVS, Peres LAB. The impact of COVID-19 on kidney transplant activities in Brazil: a descriptive study. Sao Paulo Med J. 2023;141(1):60–6.
- Servin-Rojas M, Olivas-Martinez A, Ramirez Del Val F, Torres-Gomez A, Navarro-Vargas L, García-Juárez I. Transplant trends in Mexico during the COVID-19 pandemic: disparities within healthcare sectors. Am J Transplant. 2021;21(12):4052–60.
- Aylward R, Bieber B, Guedes M, Pisoni R, Tannor EK, Dreyer G, et al. The global impact of the COVID-19 pandemic on in-center hemodialysis services: an ISN-dialysis outcomes practice patterns study survey. Kidney Int Rep. 2022;7(3):397–409.
- Corbett RW, Blakey S, Nitsch D, Loucaidou M, McLean A, Duncan N, et al. Epidemiology of COVID-19 in an urban dialysis center. J Am Soc Nephrol. 2020;31(8):1815–23.
- Alkhunaizi AM, Al-Mueilo SH, Atiyah MM, Alnasrallah B. Hemodialysis during lockdown due to coronavirus disease 2019 pandemic in Eastern Saudi Arabia. Saudi J Kidney Dis Transpl. 2021;32(3):794–7.
- Hamad AI, Asim M, Othman MA, Abuhelaiqa EA, Shurrab A, Elmadhoun IT, et al. National response to the COVID-19 Omicron variant crisis in the ambulatory hemodialysis service in the State of Qatar. Qatar Med J. 2022;2022(3):38.
- 29. Lodge MDS, Abeygunaratne T, Alderson H, Ali I, Brown N, Chrysochou C, et al. Safely reducing haemodialysis frequency during the COVID-19 pandemic. BMC Nephrol. 2020;21(1):532.
- Albakr R, Bieber B, Aylward R, Caskey FJ, Dreyer G, Evans R, et al. An ISN-DOPPS survey of the global impact of the COVID-19 pandemic on peritoneal dialysis services. Kidney Int Rep. 2022;7(10):2196–206.
- Perez-Moran D, Perez-Cuevas R, Doubova SV. Challenges for peritoneal dialysis centers before and during the COVID-19 pandemic in Mexico. Arch Med Res. 2022;53(4):431–40.
- 32. Scofano R, Monteiro A, Motta L. Evaluation of the experience with the use of telemedicine in a home dialysis program-a qualitative and quantitative study. BMC Nephrol. 2022;23(1):190.
- Brunori G, Reboldi G, Aucella F. Lessons learnt during the COVID-19 pandemic: for patients with end-stage renal disease, we should prioritize home-based treatment and telemedicine. Kidney Blood Press Res. 2021;46(1):11–6.
- Diamantidis CJ, Cook DJ, Dunning S, Redelosa CK, Bartolome MFD, Romero RAA, et al. Missing care: the initial impact of the COVID-19 pandemic on CKD care delivery. J Gen Intern Med. 2022;37(16):4241–7.
- 35. Weber RP. Basic content analysis. vol. 49. Sage. 1990.
- 36. UK Renal Registry, Annual Report Team. UK Renal Registry publishes its 24th annual report. J Kidney Care. 2022;7(5):245–6.

- Arenas Jimenez MD, Méndez A, Furaz K, Botella A, Yetman D, Cazar R, et al. Impact of the COVID pandemic on vascular access creation for haemodialysis in 16 Spanish haemodialysis centres. Clin Kidney J. 2022;15(7):1340–7.
- Wetmore JB, Johansen KL, Liu J, Peng Y, Gilbertson DT, Weinhandl ED. Changes in treatment of patients with incident ESKD during the novel coronavirus disease 2019 pandemic. J Am Soc Nephrol. 2021;32(11):2948–57.
- Boyarsky BJ, Werbel WA, Durand CM, Avery RK, Jackson KR, Kernodle AB, et al. Early national and center-level changes to kidney transplantation in the United States during the COVID-19 epidemic. Am J Transplant. 2020;20(11):3131–9.
- Bambra C, Riordan R, Ford J, Matthews F. The COVID-19 pandemic and health inequalities. J Epidemiol Community Health. 2020;74(11):964–8.
- Lasater KB, Aiken LH, Sloane DM, French R, Martin B, Reneau K, et al. Chronic hospital nurse understaffing meets COVID-19: an observational study. BMJ Qual Saf. 2021;30(8):639–47.
- Hawkins J, Smeeton N, Busby A, Wellsted D, Rider B, Jones J, et al. Contributions of treatment centre and patient characteristics to patientreported experience of haemodialysis: a national cross-sectional study. BMJ Open. 2021;11(4):e044984.

### **Publisher's Note**

Springer Nature remains neutral with regard to jurisdictional claims in published maps and institutional affiliations.

### Ready to submit your research? Choose BMC and benefit from:

- fast, convenient online submission
- thorough peer review by experienced researchers in your field
- rapid publication on acceptance
- support for research data, including large and complex data types
- gold Open Access which fosters wider collaboration and increased citations
- maximum visibility for your research: over 100M website views per year

### At BMC, research is always in progress.

Learn more biomedcentral.com/submissions

